

Core Product Guide: CATERING

Hazard Warning Symbols

Trump Hydro GB = Danger

Apex Ultra= Warning

Apex Rinse = Warning

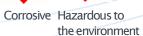
Toprinse = Warning

Solid Mega = Danger



Hazard

(!) (<u>*</u>)




Protective Equipment:

Personal

concentrated pouches /containers)

Hazard Classification: Concentrate:

In Use Solution:



Not A Hazardous Substance or Mixture







Product:

Trump Hydro

Special GB

▲ Toprinse Jet

Solid Mega

Oasis Pro 20

Aseptopol 76

Assert Clean

▲ Apex Ultra/Rinse

Use:

and Rinse Aid

Detergent

Washing Up

Sanitiser

Manual

How to Use:

Dishwasher Detergents

Dispenses automatically into dishwasher Your Ecolab Territory Manager can help support and advise you on dosing requirements

Wear PPE when changing containers



Surface Remove any loose food debris Spray all surfaces to be cleaned Remove all loosened soils Clean with paper towel Spray surfaces with the sanitising solution Allow 1 minute contact time Rinse surfaces with cleanwater Wipe dry with paper towel

Manual Washingup Fill sink to required level of water Dispense 2 pumps per 10L water Remove soil as needed and submerge in sink Soak for between 5 and 10 minutes Scrub items with pad or brush to

remove all soil Rinse with cleanwater Leave to air dry

Oasis Pro 20

= Danger

Aseptopol76

= Danger

Assert Clean = Non

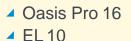
hazardous

Not A Hazardous Substance

or Mixture







Wash'N Walk ■ Maxx Magic2

Hard Surface & Floor Cleaning

FloorCleaning Fill bucket with 5 litres of hot water

Add 1 pelican pump of Maxx Magic 2 Position wet floor sign Mop solution onto floor, deck scrub any greasyareas

Pick up excess water with mop and dry mopafterwards

Surface

Remove any loose food debris Spray all surfaces to be cleaned Remove all loosened soils Rinse surfaces with clean water Wipe dry with paper towel

Oasis Pro 16 =Corrosive

Wash'N'Walk

EL10

Not A Hazardous Substance





Greaselift

Oven and Grill Cleaner Turn off oven and allow to cool to 50°C

Apply product evenly to warm surface (optimum 50°C)

Ensure all soiled area is covered in product foam

Leave product to penetrate grease for 5-10 minutes maximum or product will become less effective

Remove dissolved grease with clean damp cloth Rinse with clean water and leave to dry

Pouch = Danger

Ready to Use



Not A Hazardous Substance or Mixture

or Mixture







▲ Epicare 5 AB

Antimicrobial Hand Soap

Wet hands with warm water Push the trigger on the spray soap dispenser once Lather intohands Rinse thoroughly with water Dry with disposable papertowel

5L / 500ml =Warning





www.ecolab.uk

© Ecolab 2015

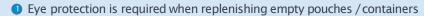


Territory Manager:

Part Number: INST-0197 June 2022

ECOLAB Helpline: 02920 855 540





2 Refer to task cards and CoSHH assessments for full details

www.mycompasshse.co.uk